

FIG. 3
-06: 6 ROWS
(SAME AS FIG. 1, EXCEPT AS SHOWN)
(SEAMP-20-02.0-X-06-XX SHOWN)
(SOME CENTER FEATURES NOT SHOWN FOR CLARITY)

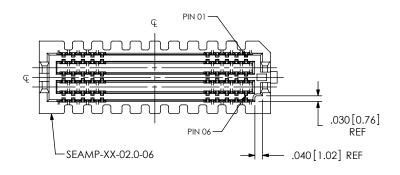
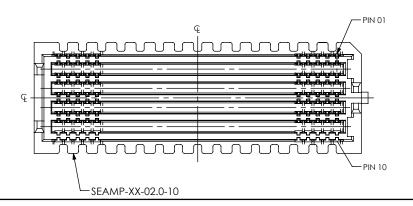
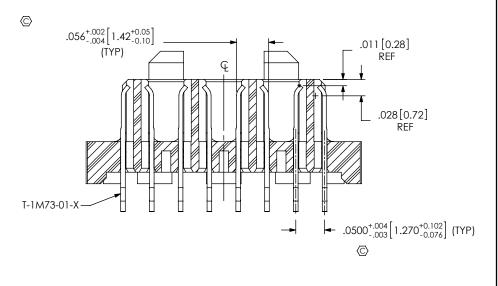


FIG. 4 -10: 10 ROW (SAME AS FIG. 1, EXCEPT AS SHOWN) (SEAMP-30-02.0-X-10-XX SHOWN) (SOME CENTER FEATURES NOT SHOWN FOR CLARITY)



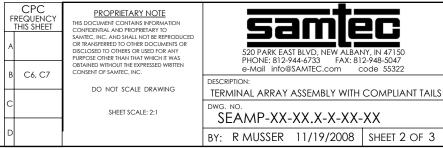


## SECTION "A"-"A" SCALE 6:1

TABLE 3				
No. OF ROWS	"E"	"F"	"G"	"H"
-04	.278 [7.06]	.152 [3.86]	.100 [2.54]	.050 [1.27]
-06	.378 [9.60]	.252 [6.40]	.100 [2.54]	.050 [1.27]
-08	.478 [12.14]	.352 [8.94]	.200 [5.08]	.100 [2.54]
-10	.578 [14.68]	.452 [11.48]	.300 [7.62]	.150 [3.81]

TABLE 6			
ROW	PACKAGING TUBE	PLUG	
-04	PT-SEAMP004-4	TP-03	
-06	PT-SEAMP003-6	TP-07	
-08	PT-SEAMP002-8	TP-07	
-10	PT-SEAMP001-10	TP-28	

(USED FOR -GP OPTION ONLY)



F:\DWG\MISC\MKTG\SEAMP-XX-XX.X-X-XX-XX-MKT.SLDDRW

